

TECHNICAL SPECIFICATIONS - SHOWER/BASE



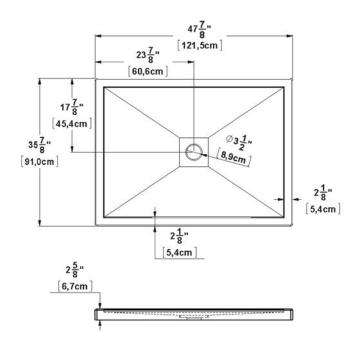
Base 48x36 square drain cover

Product code: SB4836

Nominal dimensions: 48" x 36" x 2.625" [121.9 cm x 91.4 cm x 6.7 cm]

Material: acrylic Draft revision: 20170322102200

Draft and specs



Specifications

Textured floor: no

Footrest: no

Characteristics:

Remarks

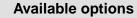
All measures have a precision of \pm 1/4" (0,63cm) If a measure is present on one side only, part is symmetrical











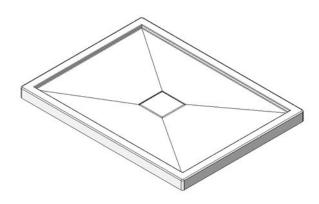
Shower seat: SS16-A, SS16-B

Shower door: **PB136 PB148 PB24836**

PR23648 EKO48 EKO48R36

PBSD48 PBSD48R36

PBSD48R236



Additional note(s):

Integrated tile flanges not shown. To be specified when ordering. Aluminum tile flanges can be supplied as an option. *The "X" configuration has no tiling flange. The aluminum tile flanges are provided, but not factory installed.

IMPORTANT NOTE:

Specifications, dimensions and models are subject to change. Visit our website http://www.oceania-attitude.com to access up-to-date dimensions and informations. In all cases, information on the website is the most up-to-date.

Head office

591, avenue des Entreprises Thetford Mines, Quebec CANADA G6H 4B2 Contact numbers

Phone: 1-877-332-4224 Fax: 1-866-460-4334 Internet Web:

http://www.oceania-attitude.com

Email: info@bainsoceania.com