

TECHNICAL SPECIFICATIONS - BATH



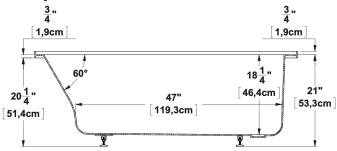
Viele 6028 (right hand drain)

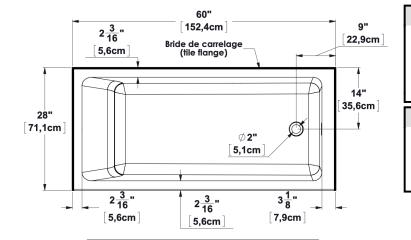
Nominal dimensions: 60" x 28" x 21" [152.4 cm x 71.1 cm x 53.3 cm]

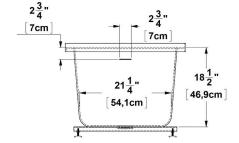
Seats: Product code: VI6028R Draft revision: 2025060511574

Lumbar support: ves Arm rests: no Undermount: no no Low-profile available:

Draft and specs







Specifications

Capacity: **58 IMP Gal.** / **75.6 US Gal.** / **263.6 liters**AeroMassageTM: **34 Easy CleanTM air jets**Super AeroMassageTM:: **unavailable**

Series : Alcove

Characteristics: Integrated tile flanges on 3 sides

Remarks

All measures have a precision of \pm 1/4" (0,63cm) If a measure is present on one side only, part is symmetrical *internal dimensions taken at 4" (10cm) from bath bottom

capacity is measured by filling the bath to 1-1/2" under the overflow

Available models

Soaker 🗹 AeroMassageTM

Super AeroMassage[™] □

Available recommended options

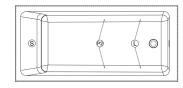
Front skirt: JA60

Recommended drain: Included (Matte White finish)

Tile flanges: integrated

Floating remote control: included if ordered with system

Linear overflow: Integrated



Additional(s) note(s)

Integrated acrylic tile flanges. If system, delivered with keypad not installed and remote control is included. The overflow is factory installed, the drain is

included but not installed.

Legend Blower (L) Chromatherapy light Grab bar (c)Keypad

Recommended faucets drilling location*

Web:

Email:

Deck cut-out line - - - -

http://www.oceania-attitude.com

info@bainsoceania.com

*It is possible to install the faucets elsewhere on the product. The installer must verify that there are no piping or wires before drilling.

IMPORTANT NOTE: Specifications, dimensions and models are subject to change.

Visit our website http://www.oceania-attitude.com to access up-to-date dimensions and information. In all cases, information on the website is the most up-todate.

Fax : 1-866-460-4334