

# **TECHNICAL SPECIFICATIONS - SHOWER/BASE**



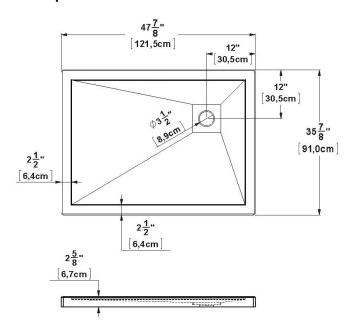
### Base 48x36 RH corner drain

Product code: SB48R3612

Nominal dimensions:  $48" \times 36" \times 2.625"$  [121.9 cm x 91.4 cm x 6.7 cm]

Material: acrylic Draft revision : 20240109141512

### **Draft and specs**



# **Specifications**

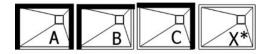
Textured floor: no

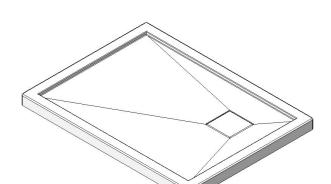
Footrest: no

Characteristics: corner base 12-12

## Remarks

All measures have a precision of  $\pm$  1/4" (0,63cm) If a measure is present on one side only, part is symmetrical





## **Available options**

Shower seat:

Shower door: **PB136 PB148 PB24836** 

PR23648 EKO48 EKO48R36

PBSD48 PBSD48R36

**PBSD48R236** 

#### Additional note(s):

Integrated tile flanges not shown. To be specified when ordering. Aluminum tile flanges can be supplied as an option. \*The "X" configuration has no tiling flange. The aluminum tile flanges are provided, but not factory installed.

#### IMPORTANT NOTE:

Specifications, dimensions and models are subject to change. Visit our website http://www.oceania-attitude.com to access up-to-date dimensions and informations. In all cases, information on the website is the most up-to-date.

Head office

591, avenue des Entreprises Thetford Mines, Quebec CANADA G6H 4B2 Contact numbers

Phone: 1-877-332-4224 Fax: 1-866-460-4334 Internet

Web:

http://www.oceania-attitude.com

Email: info@bainsoceania.com